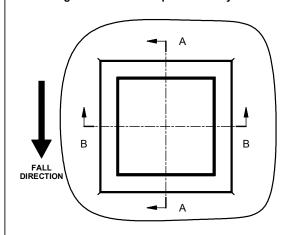
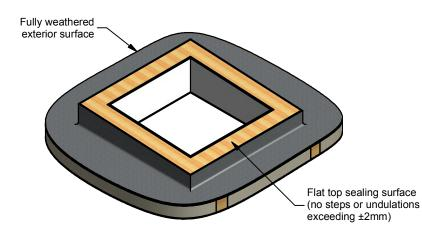
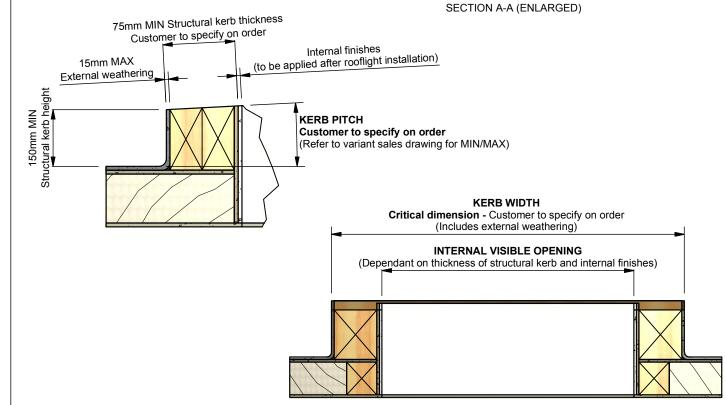
## Kerb mounting detail

PLEASE NOTE: All of the kerb structure to be constructed by the customer. Refer to S0009 for other wall configurations and kerb pitches. If any variables do not match this standard detail, contact Glazing Vision.





## KERB SPAN Critical dimension - Customer to specify on order (Includes external weathering) INTERNAL VISIBLE OPENING (Dependant on thickness of structural kerb and internal finishes) FALL DIRECTION Check specific product details for pitch requirements

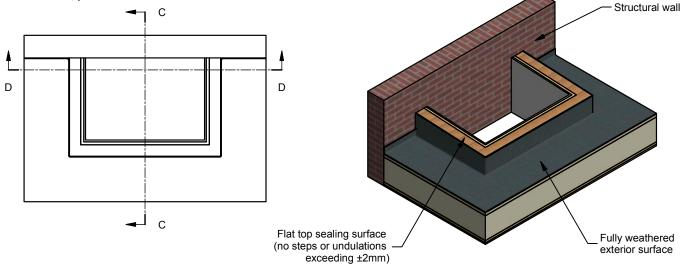


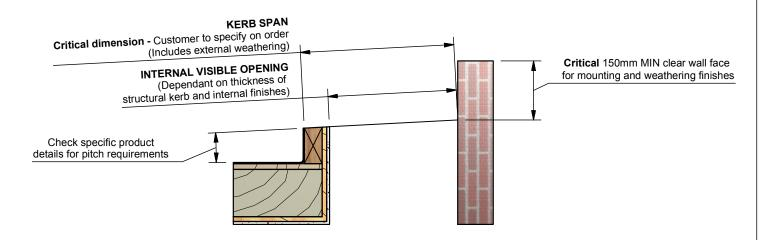
SECTION B-B (ENLARGED)

## Wall mounting detail

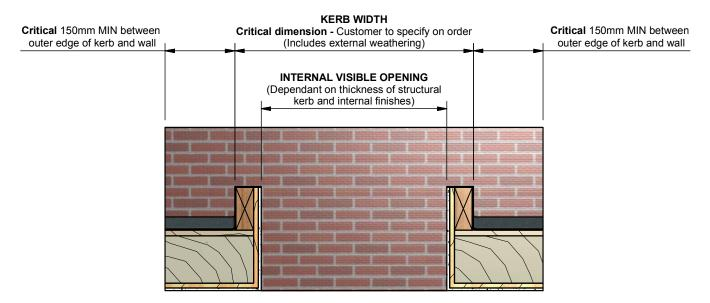
PLEASE NOTE: Configuration below is of a 1 wall abutted Flushglaze and is for illustrative purposes. Flushglaze units are available in various configurations.

For further information, please seek assistance from our Sales team.





SECTION C-C (ENLARGED)



SECTION D-D (ENLARGED)



IT IS GLAZING VISION'S POLICY TO CONTINUOUSLY DEVELOP AND IMPROVE OUR PRODUCTS. AND THEREFORE RESERVE THE RIGHT TO MODIFY OR CHANGE THE DETAIL DESIGN AT OUR DISCRETION AND WITHOUT PRIOR NOTICE. THIS DRAWING IS COPYRIGHT AND THE SOLE PROPERTY OF GLAZING VISION LTD THE DESIGNS/INFORMATION IT CONTAINS ARE PRIVATE AND CONFIDENTIAL. IT Tel: +44 (0)333 8000 881 MUST NOT BE, COPIED, EXHIBITED OR COMMUNICATED TO THIRD PARTIES FOR Fax: +44 (0)333 8000 882
Email: sales@glazing-vision.co.uk
Website: www.glazing-vision.co.uk
WRITTEN PERMISSION.

	IF IN DOUBT - ASK! DO NOT SCALE
	Angular = ±0.5 degree
	Two decimal places = ±0.2mm
D.	One decimal place = ±0.5mm
	Whole numbers = ±1mm
Ξ	Tolerances:
:	Third angle projection unless otherwise note

	Third angle projection unless otherwise noted.	Rev	Revision Description	Drawn/ Date	Product: 402 - Flushglaze		Checked By:	
:	olerances:		Increased to A3 drawing to include wall abutment detail		Description: Flushglaze kerb detail			
	Whole numbers = ±1mm	A	Interested to the drawing to intolded wall abutilion detail	PGW				
ا.د	One decimal place = ±0.5mm			26/5/2011	Materials: N/A		Check Date:	
	Two decimal places = ±0.2mm				Finish: N/A	Drawn By: PGW		
	Angular = ±0.5 degree	В	Amended critical dim to 150mm	JOB	Weight: N/A	Drawn Date: 06/01/2011		
	IF IN DOUBT - ASK! DO NOT SCALE			31.8.11	O	Quantity: N/A	Drawing No. 400 ACC	054
	Supplier to deburr & remove sharp corners				Scale: NTS - Ref only	Drawing No: 402-ASS-	U5 I	